

# 22-23 Climate Survey for Campus-based Staff

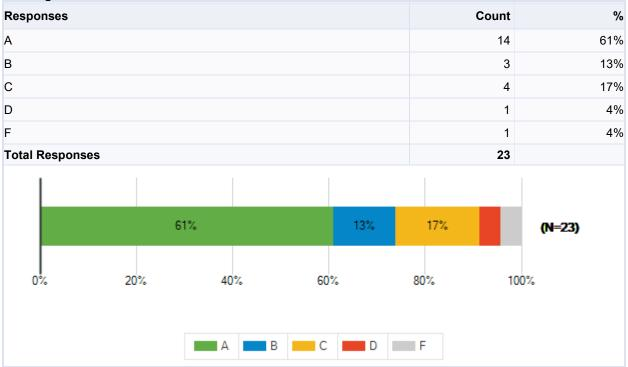
Survey Results

**Reading Junior High** 

Lamar Consolidated ISD February 1 - 22, 2023



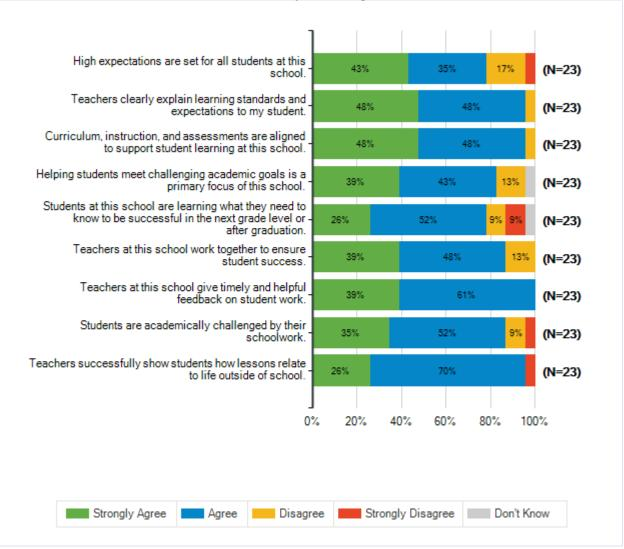
Students receive grades of A, B, C, D or F to report the quality of their work. What grade would you give the overall quality of the education at your school? On this scale, A represents outstanding, C is average and F is failing.



#### How strongly do you agree or disagree with each of the following statements?

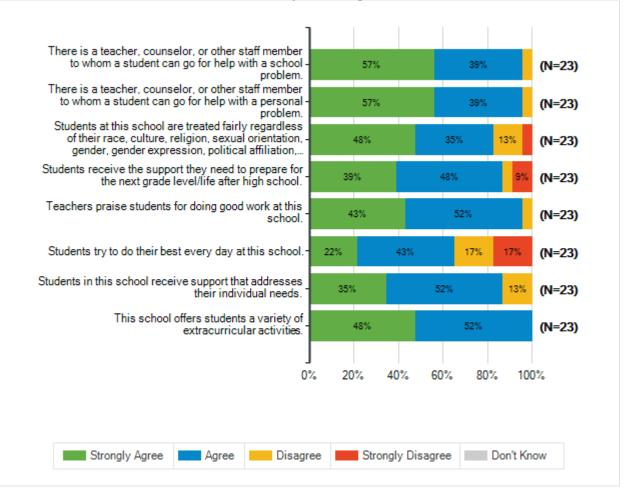
Below are statements about the quality of education your students receive at this school. As you respond, please think about your experiences this school year.

		Strongly Agree	Agree	Disagree	Strongly Disagree	Don't Know	Total Responses
	High expectations are set for	10	8	4	1	0	
(a)	High expectations are set for all students at this school.	43%	35%	17%	4%	0%	23
	Teachers clearly explain	11	11	1	0	0	
(b)	learning standards and expectations to my student.	48%	48%	4%	0%	0%	23
	Curriculum, instruction, and assessments are aligned to	11	11	1	0	0	
(c)	support student learning at this school.	48%	48%	4%	0%	0%	23
	Helping students meet	9	10	3	0	1	
(d)	challenging academic goals is a primary focus of this school.	39%	43%	13%	0%	4%	23
	Students at this school are learning what they need to	6	12	2	2	1	
(e)	know to be successful in the next grade level or after graduation.	26%	52%	9%	9%	4%	23
	Teachers at this school work	9	11	3	0	0	
(f)	together to ensure student success.	39%	48%	13%	0%	0%	23
	Teachers at this school give	9	14	0	0	0	
(g)	timely and helpful feedback on student work.	39%	61%	0%	0%	0%	23
	Students are academically	8	12	2	1	0	
(h)	challenged by their schoolwork.	35%	52%	9%	4%	0%	23
	Teachers successfully show	6	16	0	1	0	
(i)	students how lessons relate to life outside of school.	26%	70%	0%	4%	0%	23

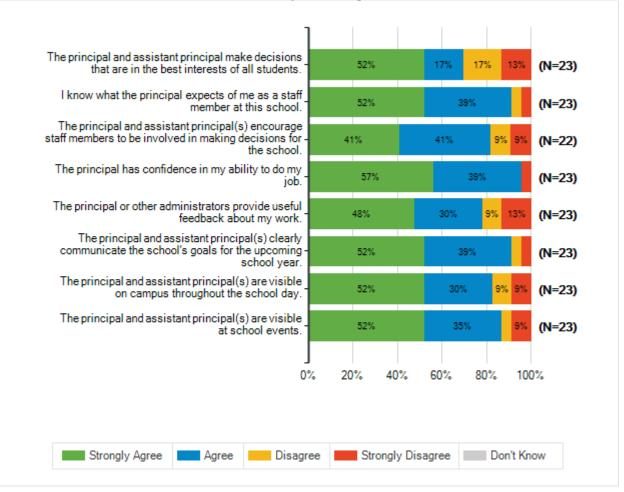


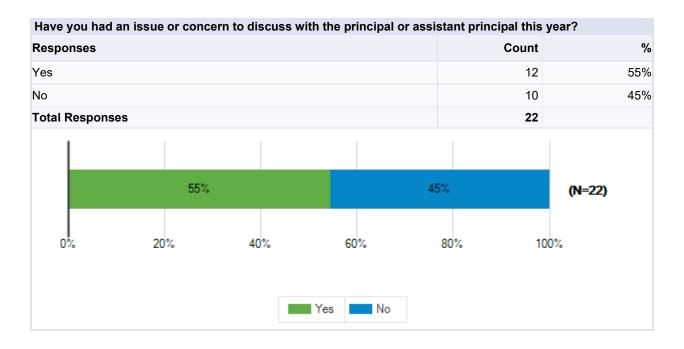
How strongly do you agree or disagree with each of the following statements?

		Chuo a alt			Chuo n alta		Tatal
		Strongly Agree	Agree	Disagree	Strongly Disagree	Don't Know	Total Responses
	There is a teacher, counselor, or other staff member to	13	9	1	0	0	
(a)	whom a student can go for help with a school problem.	57%	39%	4%	0%	0%	23
	There is a teacher, counselor, or other staff member to	13	9	1	0	0	
(b)	whom a student can go for help with a personal problem.	57%	39%	4%	0%	0%	23
	Students at this school are treated fairly regardless of their race, culture, religion,	11	8	3	1	0	
(c)	sexual orientation, gender, gender expression, political affiliation, physical appearance or ability.	48%	35%	13%	4%	0%	23
	Students receive the support they need to prepare for the pext grade level/life after high	9	11	1	2	0	
(d)	next grade level/life after high school.	39%	48%	4%	9%	0%	23
	Teachers praise students for	10	12	1	0	0	
(e)	doing good work at this school.	43%	52%	4%	0%	0%	23
	Students try to do their best	5	10	4	4	0	
(f)	every day at this school.	22%	43%	17%	17%	0%	23
	Students in this school	8	12	3	0	0	
(g)	receive support that addresses their individual needs.	35%	52%	13%	0%	0%	23
	This school offers students a	11	12	0	0	0	
(h)	variety of extracurricular activities.	48%	52%	0%	0%	0%	23



	periences this school year.	Strongly			Strongly		Total
		Agree	Agree	Disagree	Disagree	Don't Know	Responses
	The principal and assistant principal make decisions that are in the best interests of all	12	4	4	3	0	
(a)	are in the best interests of all students.	52%	17%	17%	13%	0%	23
	I know what the principal	12	9	1	1	0	
(b)	expects of me as a staff member at this school.	52%	39%	4%	4%	0%	23
	The principal and assistant principal(s) encourage staff	9	9	2	2	0	
(c)	members to be involved in making decisions for the school.	41%	41%	9%	9%	0%	22
	The principal has confidence	13	9	0	1	0	
(d)	in my ability to do my job.	57%	39%	0%	4%	0%	23
	The principal or other	11	7	2	3	0	
(e)	administrators provide useful feedback about my work.	48%	30%	9%	13%	0%	23
	The principal and assistant principal(s) clearly	12	9	1	1	0	
(f)	communicate the school's goals for the upcoming school year.	52%	39%	4%	4%	0%	23
	The principal and assistant	12	7	2	2	0	
(g)	principal(s) are visible on campus throughout the school day.	52%	30%	9%	9%	0%	23
	The principal and assistant	12	8	1	2	0	
h)	principal(s) are visible at school events.	52%	35%	4%	9%	0%	23





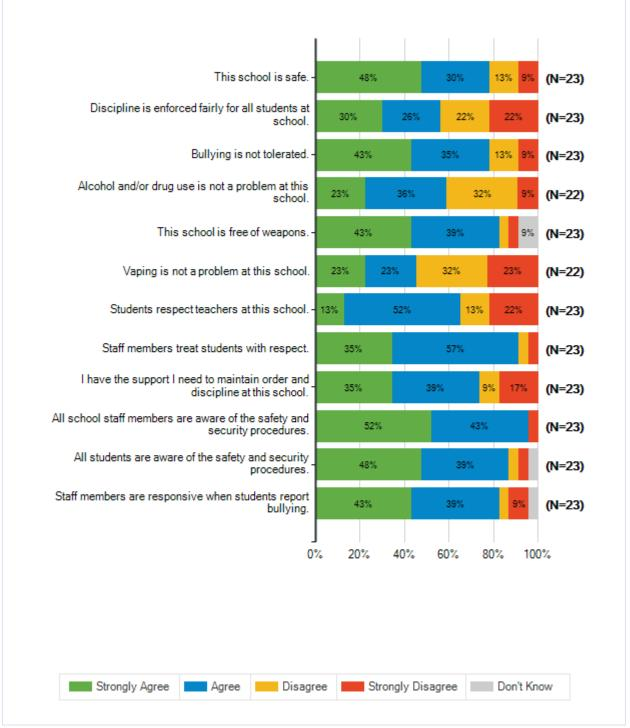
	ıbsp nen you have had an issue o	r concern to	discuse wit	h a school ad	ministrator		
**1	ien you have hau an issue o	Strongly Agree	Agree	Disagree	Strongly Disagree	Don't Know	Total Responses
		6	4	1	1	0	-
(a)	he or she was available to talk to you.	50%	33%	8%	8%	0%	12
	he or she was courteous	7	3	1	1	0	
b)	and listened to your concerns.	58%	25%	8%	8%	0%	12
	he or she responded to	7	3	1	1	0	
(c)	your concerns in a professional manner.	58%	25%	8%	8%	0%	12
	he or she resolved your	5	3	3	1	0	
d)	he or she resolved your concerns.	42%	25%	25%	8%	0%	12
	ne or sne wa	as available to	o talk to you	50%	331	• 8% 8% (	N=12)
	he or she wa	as available to	o talk to you	50%	339	6 <mark>8% 8%</mark> (	N=12)
	he or she was court	teous and liste	ened to your	58%	2	5% <mark>8%</mark> <b>8%</b> (	N=12)
	he or she respon	ded to your co professio	oncerns in a onal manner.	58%	2	5% 8% 8% (	N=12)
	he or sh	e resolved you	ur concerns	42%	25%	25% 8% (	N=12)
			] 0%	20% 4	40% 60%	80% 100%	
	Strongly Agree	Agree	Disagre	e Strong	gly Disagree	Don't Know	v

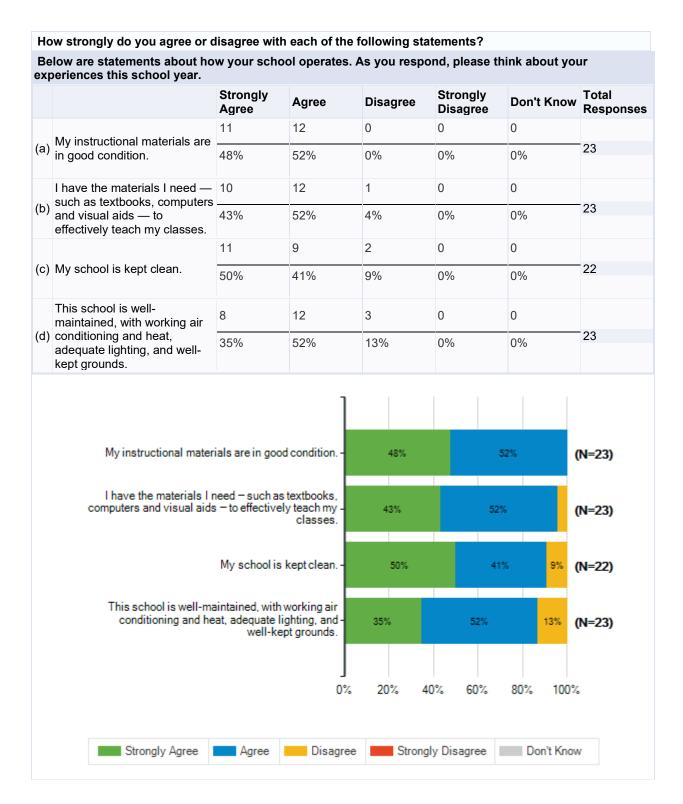
How strongly do you agree or disagree with each of the following statements?

#### Below are statements related to family engagement. As you respond, please think about your experiences this school year. Strongly Strongly Total Agree Disagree Don't Know Disagree Agree Responses 0 0 13 10 0 I regularly communicate with (a) parents about their child's 23 57% 43% 0% 0% 0% academic achievements. 10 12 0 1 0 Parents support me when (b) addressing an academic 23 43% 0% 4% 0% 52% problem with their child. 8 12 2 1 0 Parents support me when (c) addressing a behavior 23 35% 0% 52% 9% 4% problem with their child. 13 8 0 1 1 Parent input about student (d) learning needs is respected 23 57% 35% 0% 4% 4% and valued at this school. 0 10 8 4 1 Parent input is used to (e) improve instruction at this 23 43% 35% 17% 4% 0% school. I regularly communicate with parents about their 57% 43% (N=23) child's academic achievements. Parents support me when addressing an academic problem 43% 52% (N=23) with their child. Parents support me when addressing a behavior problem 35% 52% 9% (N=23) with their child. Parent input about student learning needs is respected 57% 35% (N=23) and valued at this school. Parent input is used to improve instruction at this 43% 35% 17% (N=23) school. 0% 20% 40% 60% 80% 100% Strongly Agree Strongly Disagree Don't Know Agree Disagree

How strongly do you agree or disagree with each of the following statements? Below are statements related to safety and behavior. As you respond, please think about your experiences this school year.

		Strongly Agree	Agree	Disagree	Strongly Disagree	Don't Know	Total Responses
		11	7	3	2	0	_
(a)	This school is safe.	48%	30%	13%	9%	0%	23
	Discipling is optorood fairly for	7	6	5	5	0	
(b)	Discipline is enforced fairly for all students at school.	30%	26%	22%	22%	0%	23
		10	8	3	2	0	
(c)	Bullying is not tolerated.	43%	35%	13%	9%	0%	23
	Aleehol and/or drug use is not	5	8	7	2	0	
(d)	Alcohol and/or drug use is not a problem at this school.	23%	36%	32%	9%	0%	22
	This school is free of	10	9	1	1	2	
(e)	weapons.	43%	39%	4%	4%	9%	23
	Vaning is not a problem at	5	5	7	5	0	
(f)	Vaping is not a problem at this school.	23%	23%	32%	23%	0%	22
	Students respect teachers at	3	12	3	5	0	
(g)	this school.	13%	52%	13%	22%	0%	23
		8	13	1	1	0	
(h)	Staff members treat students with respect.	35%	57%	4%	4%	0%	23
	I have the support I need to	8	9	2	4	0	
(i)	maintain order and discipline at this school.	35%	39%	9%	17%	0%	23
	All school staff members are	12	10	0	1	0	
(j)	aware of the safety and security procedures.	52%	43%	0%	4%	0%	23
	All students are aware of the	11	9	1	1	1	
(k)	safety and security procedures.	48%	39%	4%	4%	4%	23
	Staff members are	10	9	1	2	1	
(I)	responsive when students report bullying.	43%	39%	4%	9%	4%	23





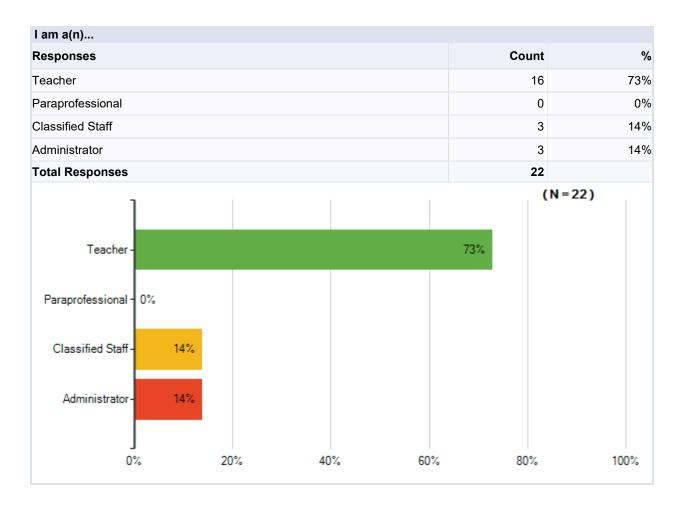
	eriences this school year.	Strongly	Agree	Disagree	Strongly	Don't Know	Total
		Agree 12	9	0	Disagree 2	0	Responses
a)	Collaboration is encouraged among teachers and staff at this school.	52%	39%	0%	9%	0%	23
	I feel respected and	12	7	3	1	0	
b)	supported by the principal and other administrators at this school.	52%	30%	13%	4%	0%	23
	I feel respected and	12	9	1	1	0	
c)	supported by other teachers at this school.	52%	39%	4%	4%	0%	23
		11	7	3	2	0	
d)	I enjoy working at this school.	48%	30%	13%	9%	0%	23
	Collaboration is encouraged			529/	20		N-22)
			]				
	Collaboration is encouraged a		ers and staff this school.	52%	38	9% <mark>9%</mark> (	N=23)
	I feel respected and suppo	at	this school.	52% 52%	33		N=23) N=23)
	I feel respected and suppo	at orted by the p ninistrators at	this school. principal and this school.		30%	13% (	
	I feel respected and support other adm I feel respected and support	orted by the p ninistrators at	this school. trincipal and this school.	52%	30%	5 13% ( 9% (	N=23)
	I feel respected and support other adm I feel respected and support	orted by the p ninistrators at	this school. this school. this school. teachers at this school.	52% 52%	30%	5 13% ( 9% (	N=23) N=23)

		Strongly Agree	Agree	Disagree	Strongly Disagree	Don't Know	Total Responses
	There is someone I can go to in my department/school to	12	9	0	2	0	
a)	help me with a school problem.	52%	39%	0%	9%	0%	23
	There is someone I can go to	10	10	1	2	0	
b)	in my school/district to help me with a personal problem.	43%	43%	4%	9%	0%	23
	My principal/direct supervisor	10	9	2	2	0	
c)	interacts with me on a regular basis.	43%	39%	9%	9%	0%	23
	My principal/direct supervisor	11	9	1	2	0	
d)	is available when needed.	48%	39%	4%	9%	0%	23
		12	10	0	1	0	
€)	I ask for help when I need it.	52%	43%	0%	4%	0%	23
	There is someone I can go to to help m	in my depart ne with a scho	ment/school _ ool problem.	52%	35	1% <mark>9%</mark> (	N=23)
	There is someone I can go		ol/district to	43%	43%	9% (	N=23)
	My principal/direct supervis		with me on a gular basis.	43%	39%	9% 9% (	N=23)
	My principal/direct sup	ervisoris ava	ailable when needed	48%	39%	9% (	N=23)
	l as	sk for help wi	nen Ineedit	52%	4	3% (	N=23)
			]	20%	10% 60%	00% 100%	
			0%	20% 4	10% 60%	80% 100%	,

		Strongly Agree	Agree	Disagree	Strongly Disagree	Don't Know	Total Responses
	LCISD offers quality	7	10	4	2	0	
a)	professional development opportunities.	30%	43%	17%	9%	0%	23
	I have been provided with professional development opportunities and/or training	8	13	0	2	0	
b)	to meet the current requirements and expectations of my job.	35%	57%	0%	9%	0%	23
		16	5	1	1	0	
c)	I feel prepared to meet the needs of my students.	70%	22%	4%	4%	0%	23
	I am provided resources to	12	7	3	1	0	
d)	meet the needs of my students.	52%	30%	13%	4%	0%	23
	LCISD offers quality		levelopment pportunities.	30%	43%	17% 9% (	N=23)
	I have been provided with opportunities and/or tr requirements ar	professional d aining to mee	development	35%	57%		N=23)
	requirements u	ia expectation	is of my job.				
	I feel prepared to meet	the needs of r	my students	70	%	22% (	N=23)
	I am provided resource	s to meet the	needs of my students.	52%	30%	i 13% (	N=23)
			0%	20%	40% 60%	80% 100%	

		Strongly Agree	Agree	Disagree	Strongly Disagree	Don't Know	Total Responses
	All students have equitable	11	8	3	0	0	•
(a)	access and opportunity to succeed.	50%	36%	14%	0%	0%	22
	The district distributes	11	4	3	3	1	
b)	resources equitably to all schools in the district.	50%	18%	14%	14%	5%	22
	The district equitably represents students and	11	5	2	2	1	
(c)	families of diverse backgrounds.	52%	24%	10%	10%	5%	21
	The district treats students	11	6	2	3	0	
(d)	equitably.	50%	27%	9%	14%	0%	22
	Curriculum materials are	8	8	0	3	3	
e)	culturally diverse.	36%	36%	0%	14%	14%	22
	All students have equitable	access and o	succeed.	50%	36%	6 <u>14%</u> (	
						• • • • • •	N=22)
	The district distribute	s resources e	uitably to all				
	The district distribute	s resources e schools i		50%	18%		N=22) N=22)
	The district equitab	schools i	quitably to all n the district. <sup>-</sup> students and		18%	14% 14% (	
	The district equitab familio	schools in ly represents :	uitably to all n the district. students and ackgrounds.	50%	18%	14% 14% ( 10% 10% (	N=22)
	The district equitab familio	schools i ly represents e es of diverse b et treats studer	quitably to all n the district. students and ackgrounds. nts equitably	50% 52%	18% 24%	14% 14% ( 10% 10% ( 9% 14% (	N=22) N=21)
	The district equitab familie The distric	schools i ly represents e es of diverse b et treats studer	quitably to all n the district. students and ackgrounds. nts equitably	50% 52% 50%	18% 24% 27%	14% 14% ( 10% 10% ( 9% 14% (	N=22) N=21) N=22)
	The district equitab familie The distric	schools i ly represents e es of diverse b et treats studer	quitably to all n the district. students and ackgrounds. nts equitably	50% 52% 50% 36%	18% 24% 27%	14% 14% ( 10% 10% ( 9% 14% (	N=22) N=21) N=22) N=22)

		Strongly Agree	Agree	Disagree	Strongly Disagree	Don't Know	Total Responses
	School leaders and staff at	16	5	1	1	0	
(a)	my student's school are welcoming to families of all cultures.	70%	22%	4%	4%	0%	23
	School leaders and staff at my student's school are	16	5	0	2	0	
b)	welcoming to families of all economic backgrounds.	70%	22%	0%	9%	0%	23
	School leaders and staff at my student's school are	16	5	1	1	0	
(c)	welcoming to families of all races/ethnicities.	70%	22%	4%	4%	0%	23
	School leaders and staff at my student's school are	16	5	0	2	0	
(d)	welcoming to families of all religions.	70%	22%	0%	9%	0%	23
	School leaders and staff at my student's school are	17	5	0	1	0	
e)	welcoming to families who speak languages other than English.	74%	22%	0%	4%	0%	23
	School leaders and staff welcoming	at my student's to families of	s school are all cultures.	701	%	22%	N=23)
	School leaders and staff welcoming to families of a	at my student's	s school are	705	%	22% 9% (	N=23)
	_						
	School leaders and staff welcoming to famil	at my student's ies of all races	s school are /ethnicities.	705	%	22%	N=23)
	School leaders and staff welcoming	at my student's to families of	s school are all religions.	705	2	22% 9% (	N=23)
	School leaders and staff welcoming to families who sp			74	1%	22%	N=23)
			0%	20% 4	40% 60%	80% 100%	

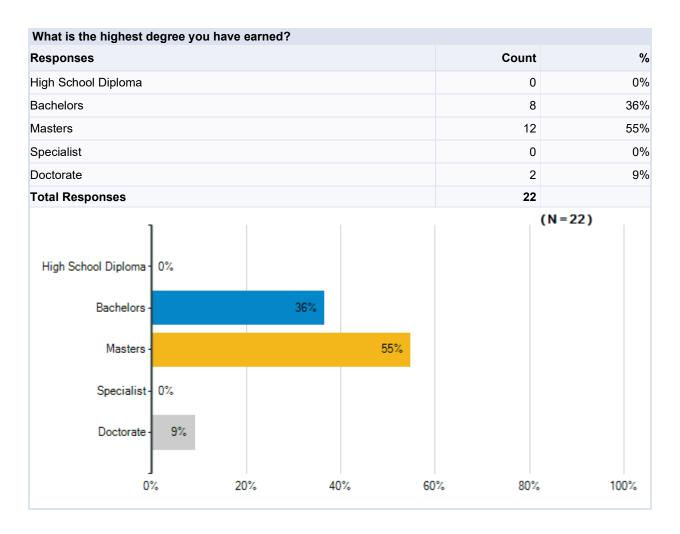


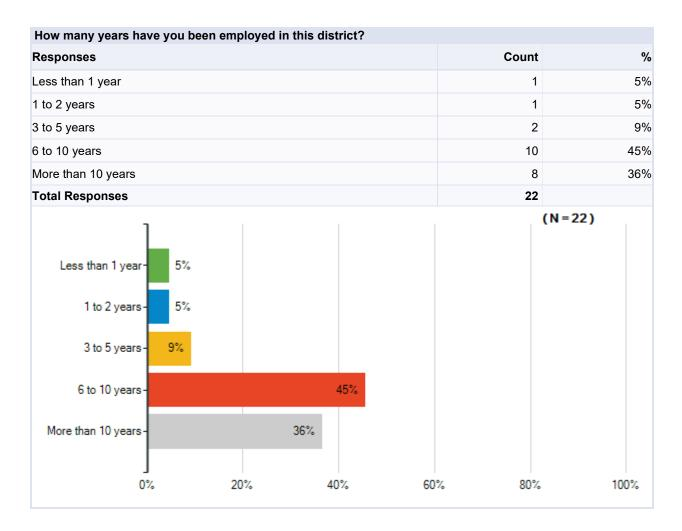
	Count	%
	0	0%
	0	0%
	0	0%
	0	0%
	0	0%
	0	0%
	0	0%
	2	13%
	12	80%
		80%
		0%
		0%
		0%
		7%
	27	
	( N = 1 80% 80%	5)
		Image: set of the set of

Note: Multiple answers per participant possible. Percentages added may exceed 100 since a participant may select more than one answer for this question.

Responses					Count	%
Language Arts					4	27%
Mathematics					3	20%
Science					6	40%
Social Studies					3	20%
Foreign Languages					0	0%
Art, Music, Other Performing Arts					2	13%
Special Education					4	27%
English Language Learners					2	13%
Physical Education					2	13%
Career/Vocational					1	7%
Not Applicable					0	0%
Other (Please specify)					0	0%
Total Unique Responses					15	
Total Responses					27	
-					(N=1	5)
Language Arts -		27%				
Mathematics -		20%				
Science -			40%			
Social Studies		20%				
Foreign Languages -	0%					
Art, Music, Other Performing Arts	13%					
Special Education -		27%				
English Language Learners -	13%					
Physical Education -	13%					
Career/Vocational -	7%	•				
Not Applicable -	0%					
Other (Please specify)						
 0'	 *	20%	40%	60%	80%	100%
U	/o	20%	40 %	00 %	00 %	100 %

**Note:** Multiple answers per participant possible. Percentages added may exceed 100 since a participant may select more than one answer for this question.





Which of the following best descr	ibes your rac	e/ethnicity?				
Responses				(	Count	%
Asian					0	0%
Native Hawaiian or Pacific Islander					0	0%
Black or African American					4	18%
Multi-Racial					1	5%
Hispanic or Latino					2	9%
White					14	64%
American Indian and Alaska Native					1	5%
Total Responses					22	
Asian - Native Hawaiian or Pacific Islander - Black or African American- Multi-Racial - Hispanic or Latino- White - American Indian and Alaska Native -	0% 18% 5%			64%		
ل 0	% 20	0%	40%	60%	80%	100%